

VET graduate tracking in Finland

Riikka Vacker
Councellor of Education
Finnish National Agency for Education
Learning and internationalisation, Vocational education and training
riikka.vacker@oph.fi
www.oph.fi

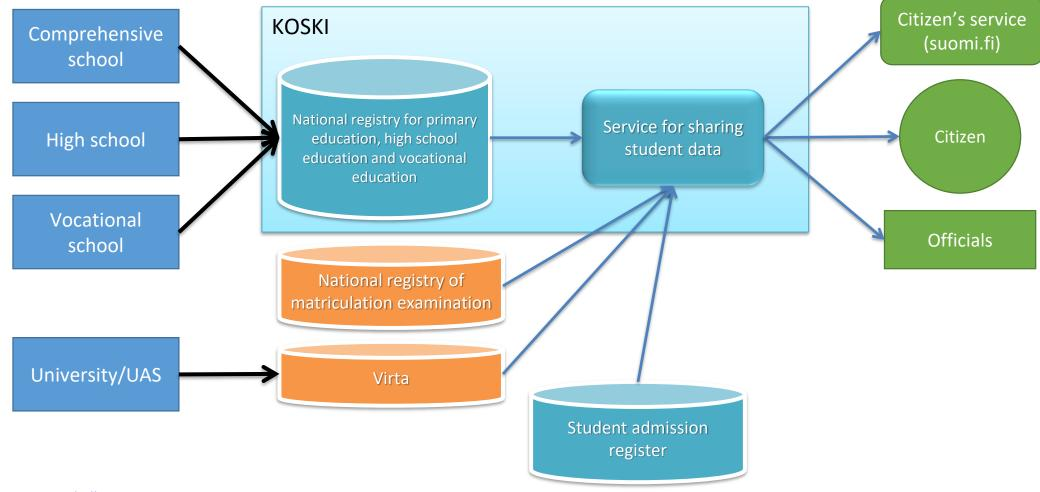


KOSKI - a National Registry and Data Transfer Service for Study Rights and Completed Studies

- EDUFI maintain and develop
- Personal ID → anonymous OID Object Identifier
- Utilizing KOSKI-data: secure availability of real-time student data enables
 - better planning and personalization of studies
 - recognition of skills/qualifications acquired from previous studies
 - tracking progress and attendance
 - sharing information for example when applying for a job
 - calculation of funding distribution
 - compiling statistics
 - evaluation of education



KOSKI architecture



06/03/2019 Opetushallitus

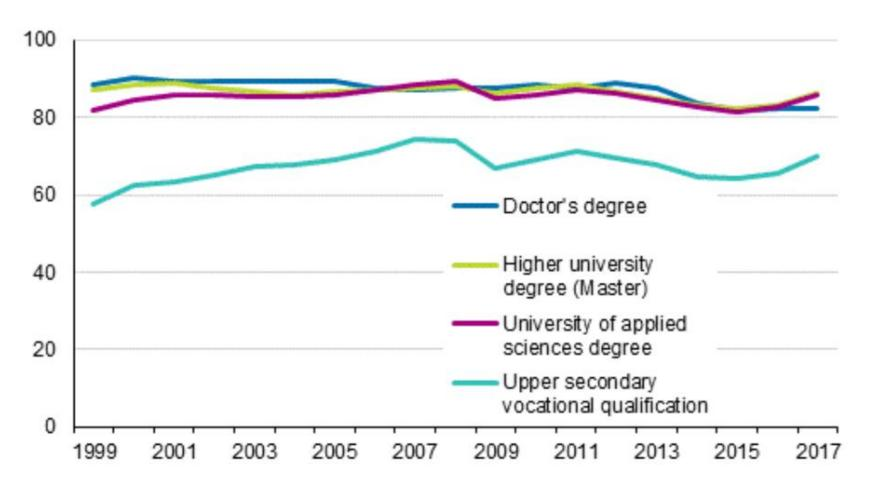
Quantitative and quality tracking at national level

Statistics of Finland: www.stat.fi

- They examine graduates employment and entry into further education
 - Employment, unemployment, further studies, military service or other activity
 - ✓ Regional area, industry, employer sector etc.
- The statistics are prodused by combining a number of Statistics Finland's individual-based data files. No surveys are cunducted among graduates. It has been done annually since the 1990s.
- The personal data are confidential, but the statistics prodused are public.



Employment of graduates one year after graduation 1999-2017, %



Almost 70 % were employed one year after graduation, of whom 55 % were working full time.

The employment of graduates with upper secondary vocational education improved most, by 5 %. Of them, 70 % were employed.

Altogether 86 % of those with university of applied sciences degrees and higher university degrees were employed.

Published stat.fi: 24.1.2019

Quantitative and quality tracking at national level

- Ministry of Economic Affairs and Employment's
 - Jobseeking services; vacancies, labour market training, training and coaching, training abroad
 - ✓ Employment Service Statistics
- Employment Service Statistics are compiled on the basis of the information in the Employment and Economic Development Offices' customer register, while the Labour Force Survey of Statistics Finland is based on sampling.



January 2019 (change from 2018)

- Unemployment rate 6.8% (- 2.1 %)
- The employment rate was 70.6% (+ 1.4 %)

Quantitative and quality tracking at VET provider level

- VET providers define indicators, target levels and results they want to monitor.
- Different kind of tools: databases, interviews (phone calls, electric questionnaires), survey, statistic
- The results are analyzed, reported and discussed systematically in all levels: with executive group, managers, staff, students and partners
- The results are used to find what is working and what should be improved and showing the effectiveness and impact of VET studies.



Fast expectations of students


- NATIONAL STUDENT FEEDBACK from 1.7.2018 Are asked twice during studies: 1) initial stage questionnaire and 2) final stage questionnaire
- Feedback is given anonymously results in statistical form will be published in open Vipunen.fi –site.
- Impact question in final stage: After graduating, I think I will be
 - An employee
 - ✓ An entrepreneur or a self-employed worker
 - A student
 - Unemployed
 - Something else (doing military/civilian service, on parental leave, in rehabilitation, other)



New: satisfaction of the working life

- The preparation of working life feedback questionnaires starts in 2019
- There is many open questions: by whom are questions asked, and what and when is asked.
- One target will be to assure that the skills and competences meet the needs of working life.





Kiitos – Thank You

There are 187 888 lakes in Finland